# aspire HOMECARE BED RANGE

The practical convenience of a nursing bed with a modern design suited to the homecare environment



118

09020

www.aspirecare.com.au 1300 133 120 The Aspire Premium Homecare Bed combines a sleek, stylish design with superior comfort and functionality.

With 5 profiling functions to suit all comfort, positioning and care needs, the Premium Homecare Bed has received personal design attention allowing it to fit subtly into any home environment. Head & foot boards with adjustable side rails in a beech timber finish form a traditional bed surround when lowered to compliment a homely interior and care facilities alike.

The robust bed can also be easily assembled and dismantled for ease of transport and storage when not in use.



BEB046050K (Includes Bed, Self Help Pole, Beech Head & Foot Boards and Side Rails)





### HIGHLY ADJUSTABLE

Five electric profiling functions to suit all comfort and positioning needs:

- High Low
- Backrest (60°)
- Knee Bend (30°)
- Trendelenburg (10.5°)
- Combined Backrest Knee Bend

Recommended mattress: Lifecomfort Deluxe AC (BEM046510)



Combined Backrest & Knee Bend



Large Lifting Range





BEECH SIDE RAILS Sleek timber panelled side rails are also available n a longer size to fit the ntegrated bed extension



INTEGRATED BED EXTENSION Offers length adjustment catering to a wider range of users

## FOUR TOTAL-LOCK CASTORS Contain an integrated mechanism preventing castor roll and directional rotation











COMMUNITY CARE BED

SELF-HELP POLE

and transfers

Height, rotation and

position adjustable to

assist user positioning

BEB046050 (Includes Bed & Self Help Pole)

The Aspire Community Care Bed is an economical solution for effective and safe patient care.

Designed for the home environment with 5 profiling functions to suit all comfort and positioning needs, it is also the perfect rental fleet workhorse with a robust frame that is easily assembled and dismantled for regular transportation and storage.

> **TIMOTION ELECTRONICS** High contrast hand control with lock out functionality





**FOLDING SIDE RAILS** 

Ensures user remains safely in the bed and prevents falls risk (BEA016585 - optional accessory)



**TRANSPORTABLE DESIGN** Can be dismantled without tools for convenient storage or transportation (Transport Kit - BEA029870 - optional accessory)



# **Technical Specifications:**

## ASSOCIATED PRODUCTS

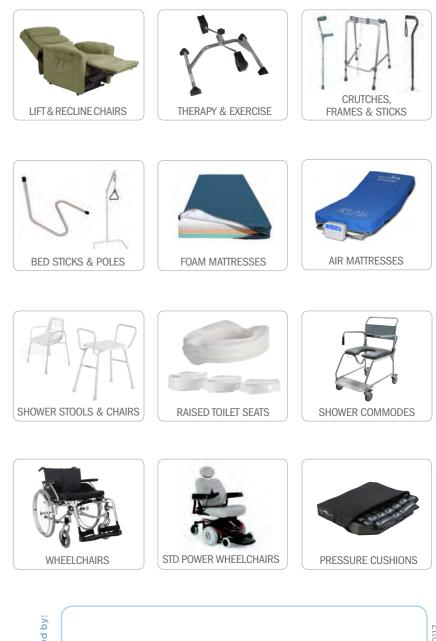






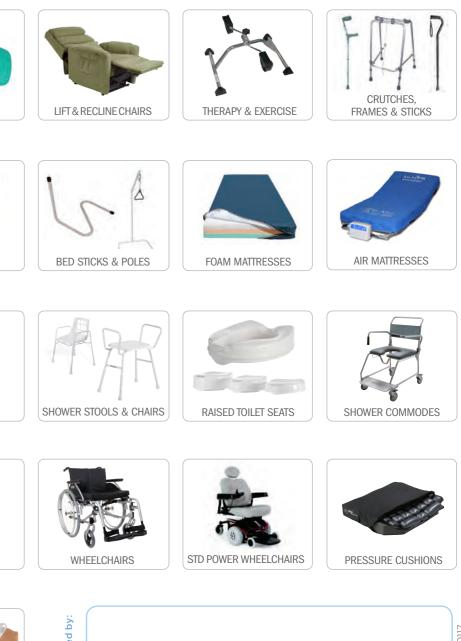






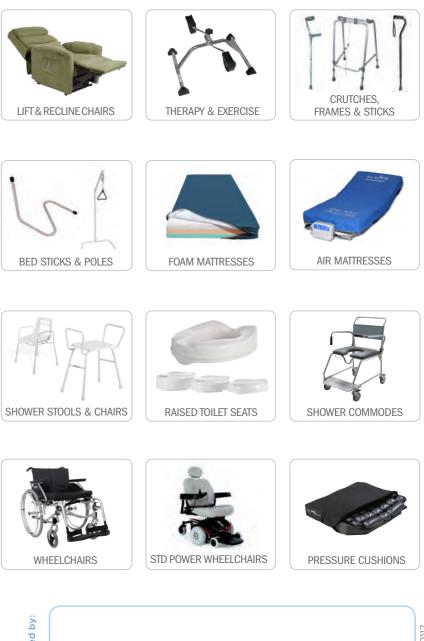














5



Distributed by

www.aspirecare.com.au 1300 133 120

ASBR18.21 17011