SIGNATURE CHAIRS

Quality Adjustable Lift Recline Chairs designed with a gentle glide movement and luxurious Warwick Fabric for comfort, support and style.

🧊 aspire

Space Saving Design - Single Moto

Infinite Position - Dual Motor

Available in 3 Sizes

DUAL ACTION

Customisable Seat Depth

High Performance Easy Clean Fabrics

**Backlit Handset with USB Charger** 

www.aspirecare.com.au 1300 133 120

SPACE SAVER

# aspire | *signature* LIFT RECLINE CHAIR

positioned closer to walls due to its subtle

comfort the Signature Space Saver





Space saving recline for close wall positioning

# Space Saving Positions - Single Motor





FULL RECLINE

Designed to enable leg elevation prior to back recline





**DEPTH ADJUSTABLE SEAT** A choice of two depth settings in 1 inch (25mm) increments for custom comfort and positioning.



# **ACCESSIBLE STORAGE**

Large side pocket for convenient storage. The chairs handset is conveniently fitted in the pocket, allowing users to reel in a dropped handset, discouraging leaning and possible falls.



MOBILITY READY A set of 4 swivel castors facilitate easy movement for cleaning and transportation. Provided separately as standard (NB. Castors increase seat height).

YEAR WARRANTY







FORWARD LIFT



# SINGLE MOTOR

Back and legs move simultaneously

# PREMIUM QUALITY **ELECTRONICS**

European designed electronics provide a quiet and smooth lift, complete with an integrated battery backup. The large backlit handset buttons with USB charger point is suitable for mobile phones and other portable electronic devices.

# **CUSTOMISED COMFORT**

Adjustable padding to support posture for individual users.

# **DURABLE DESIGN**

High quality foam upholstery and steel frame for increased durability and postural support. Will not compress like polyfil fibres.

# **EASY CLEAN FABRIC**

Warwick Global Suede Fabric offers commercial grade durability and resistance to flame, mould, mildew and pilling.









# aspire | *signature* LIFT RECLINE CHAIR

The Signature Dual Action features dual postural and support needs.

padding the Signature Dual Action is an adaptable furniture choice to





Dual control of leg and recline for infinite positioning

# Infinite Positions - Dual Motor





#### **DEPTH ADJUSTABLE SEAT** A choice of two depth settings in 1 inch (25mm) increments for custom comfort and positioning.



# ACCESSIBLE STORAGE Large side pocket for convenient

storage. The chairs handset is conveniently fitted in the pocket, allowing users to reel in a dropped handset, discouraging leaning and possible falls.



MOBILITY READY A set of 4 swivel castors facilitate easy movement for cleaning and transportation. Provided separately as standard (NB. Castors increase seat height).

YEAR WARRANTY 155kg

SAFE WORKING LOAD





FULL RECLINE

FORWARD LIFT

**DUAL MOTOR** Back and legs move/ recline independently

# PREMIUM QUALITY **ELECTRONICS**

European designed electronics provide a quiet and smooth lift, complete with an integrated battery backup. The large backlit handset buttons with USB charger point is suitable for mobile phones and other portable electronic devices.

# **CUSTOMISED COMFORT**

Adjustable padding to support posture for individual users.



### **DURABLE DESIGN**

High quality foam upholstery and steel frame for increased durability and postural support. Will not compress like polyfil fibres.

# **EASY CLEAN FABRIC**

Warwick Global Suede Fabric offers commercial grade durability and resistance to flame, mould, mildew and pilling.









# **TECHNICAL SPECIFICATIONS**

	SEAT HEIGHT	SEAT DEPTH	SEAT WIDTH	SEAT TO TOP OF BACK	OVERALL HEIGHT	OVERALL DEPTH	OVERALL WIDTH	DISTANCE FROM WALL	USER HEIGHT GUIDE	S.W.L
Space Saver										kg
CHP197700 Small – Mink	470mm	450 - 475mm	450mm	590mm	1010mm	690mm	780mm	140mm	5'2" and under	145kg
CHP197705 Small – Lagoon										
CHP197710 Medium – Mink	480mm	490 - 515mm	480mm	620mm	1050mm	715mm	780mm	150mm	5'3" to 5'8"	145kg
CHP197715 Medium – Lagoon										
CHP197716 Medium – Heritage										
CHP197720 Large – Mink	510mm	m 510 - 535mm	500mm	670mm	1110mm	740mm	780mm	160mm	5'9" to 6'2"	145kg
CHP197725 Large – Lagoon										
CHP197730 Large – Heritage										

# **Dual Action**

CHP197735 Small – Mink CHP197740 Small – Lagoon	470mm	450 - 475mm	450mm	590mm	1010mm	710mm	780mm	430mm	5'2" and under	155kg
CHP197745 Medium – Mink	_									
CHP197750 Medium – Lagoon	480mm	490 - 515mm	480mm	620mm	1050mm	735mm	780mm	455mm	5'3" to 5'8"	155kg
CHP197751 Medium – Heritage										
CHP197755 Large – Mink	510mm	510mm 510 - 535mm	500mm	670mm	1110mm	760mm	780mm	480mm	5'9" to 6'2"	155kg
CHP197760 Large – Lagoon										

\* User Height Guide is a reference tool and may not apply to all users

\* Chair measurements may vary +/- 20mm due to upholstery tolerances

\* Seat heights shown are without castors on chair frames

\* Seat width is taken between the thickest sections of armrest padding

#### **AVAILABLE IN 3 SIZES:**



Warwick Global Suede - Mink

Warwick Global Suede - Lagoon

### **GENUINE WARWICK GLOBAL SUEDE FABRICS**

- High performance, easy clean fabrics tested to "Heavy Commercial" grade performance standards
- Proven colour fastness and abrasion and stain resistance
- Resistant to piling, mould and mildew; and impervious to moths and insects
- Fire retardant

# **CLINICAL CONSIDERATIONS**

### **FALLS PREVENTION**

- Raised posture maximises entry or exit access with mobility aids
- Handset cable runs through side wall pocket to remain in reach even if dropped

### ANTHROPOMETRIC CONSIDERATIONS

• Three sizes with inbuilt adjustability to ensure correct fit and postural support


### **VISION & HAND FUNCTION**

Backlit handset with large buttons

### DAY BED POSITIONING

 Lie flat posture for improved patient comfort whilst maintaining mobility and independence

# **ACCESSORIES**






Armrest Cover Protector

Head Cover Protector

6

# FABRIC RANGE





Vinyl - Heritage

# **VINYL HERITAGE FABRIC**

- Easy clean
- Water resistant / stain resistant
- Durable and long lasting

# CHANGING NEEDS MANAGEMENT

- Adjustable seat depth and backrest upholstery with easy to clean fabric
- Lift feature facilitates reduced assistance as mobility improves in line with clinical rehab goals

### **OEDEMA MANAGEMENT**

 Raised leg positioning to assist with lower limb oedema

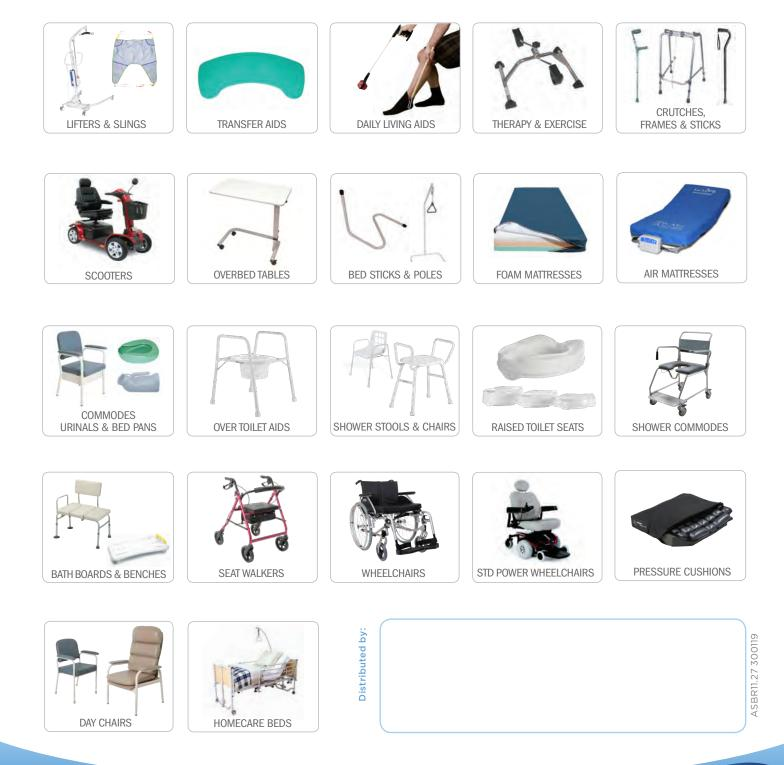
# **ASSISTED SITTING**

 Independent backrest function allows gravity assisted upright sitting without raising legs

CHP197770	Head/Armrest Cover Set – Aspire Signature Chairs - Mink					
CHP197771	Head/Armrest Cover Set – Aspire Signature Chairs - Lagoon					
CHP197772	Head/Armrest Cover Set – Aspire Signature Chairs - Heritage					



# ASSOCIATED PRODUCTS



www.aspirecare.com.au 1300 133 120

